



Date	e:	2	23-02-2024			
Paper size:			A2			
Sca	e:	1:750				
0	10	20	30	40	50 m	



© The Environmental Dimension Partnership Ltd.



Sheet 1 of 4

FMc

Approved by:

Section C-C: Southern Boundary with Castlewood Grassland



Section D-D: South-Eastern Boundary with M69 (South)

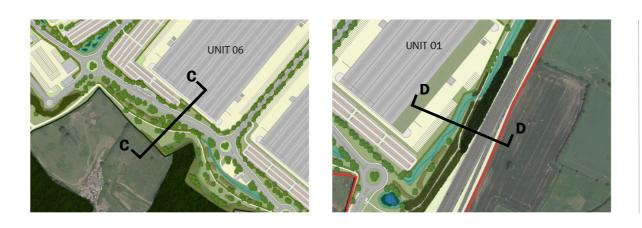


HINCKLEY NATIONAL RAIL FREIGHT INTERCHANGE

Date:		23-02-2024			
Paper s	ize:	A2			
Scale:		1:400			
0	4	8	12	16	20 m



© The Environmental Dimension Partnership Ltd.



APFP Regulation:	5(2)(a)
Document Ref:	6.3.11.17B
Drawing Number:	edp3267_d176i
Drawing Status:	FINAL
Revision:	
Drawn by:	LTi
Approved by:	FMc

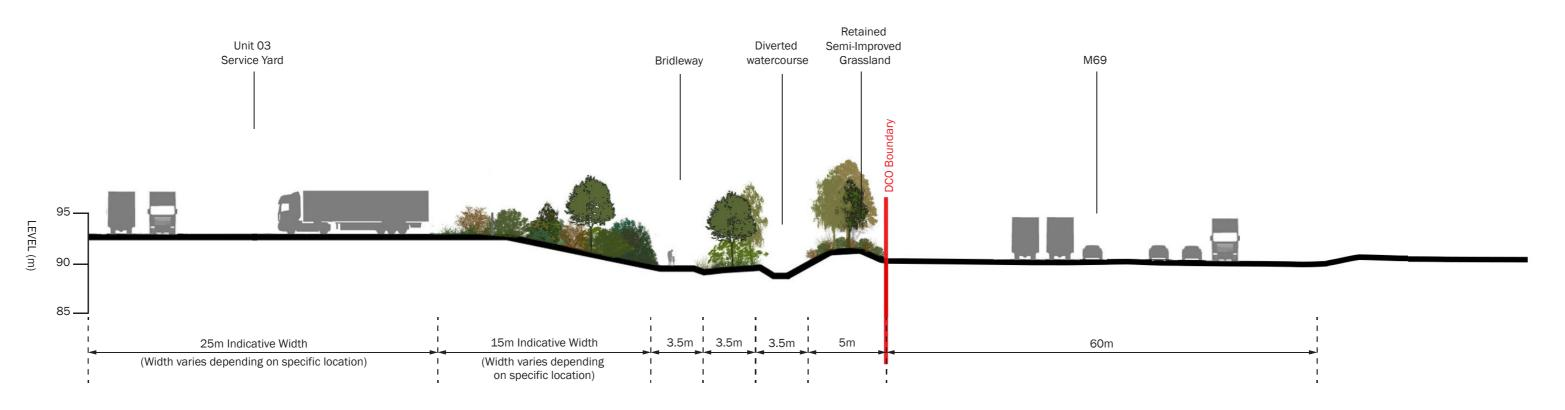
▲ TRITAX SYMMETRY

A TRITAX BIG BOX COMPANY

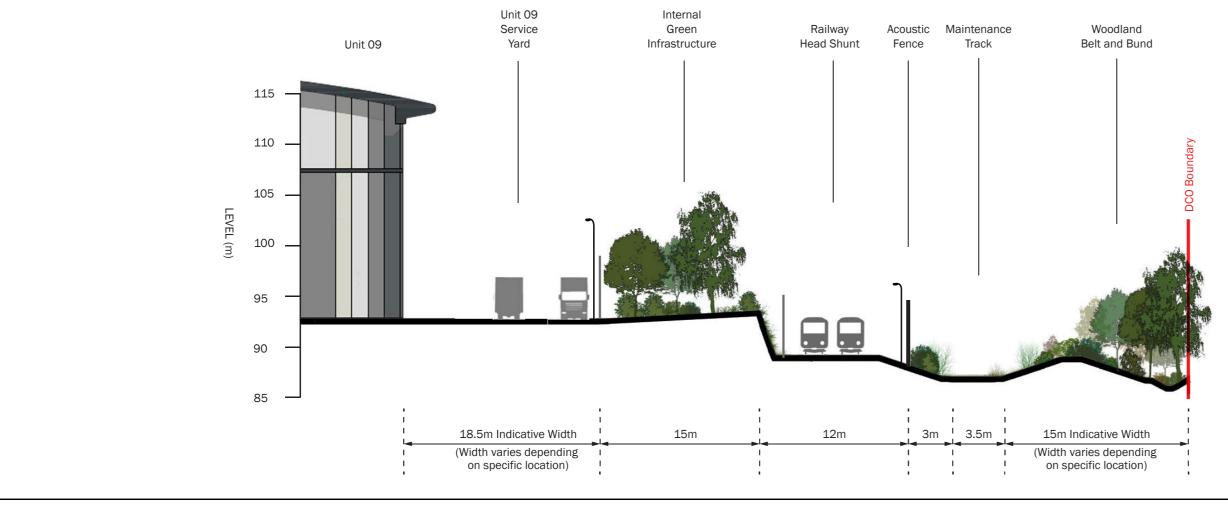
Figure 11.17 - Illustrative Landscape Sections AA to HH

Sheet 2 of 4

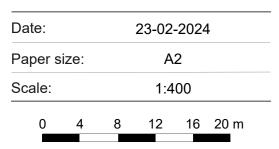
Section E-E: South-Eastern Boundary with M69 (North)



Section F-F: North-Eastern Boundary with Rail Sidings




HINCKLEY NATIONAL RAIL FREIGHT INTERCHANGE





© The Environmental Dimension Partnership Ltd.



APFP Regulation:	5(2)(a)
Document Ref:	6.3.11.17B
Drawing Number:	edp3267_d176i
Drawing Status:	FINAL
Revision:	l
Drawn by:	LTi
Approved by:	FMc

▲ TRITAX SYMMETRY

A TRITAX BIG BOX COMPANY

Figure 11.17 - Illustrative Landscape Sections AA to HH

Sheet 3 of 4





UNIT 06

Revision:

Drawn by:

Approved by:

LTi

FMc

Date:		23-02-2024			
Paper s	ize:	A2			
Scale:		1:400			
0	4	8	12	16	20 m



© The Environmental Dimension Partnership Ltd.



Figure 11.17 - Illustrative Landscape Sections AA to HH

Sheet 4 of 4